

Australia Awards Global Tracer Facility

Global Tracer Survey 2022 Papua New Guinea Country Report



Outcomes Summary

This country report details the responses of alumni from **Papua New Guinea** to the Australia Awards Global Tracer Facility's 2022 **Global Tracer Survey**. The Global Tracer Survey was conducted in November and December 2022.

Alumni were asked a range of questions via an online survey, focussed on exploring the long-term outcomes of the Australia Awards. In total 5,116 alumni from more than 108 different countries participated in the survey. A 24% response rate was achieved globally. This report focuses on the response data of alumni from Papua New Guinea.

The summary text below provides insight into alumni responses in relation to the Australia Awards Program Outcomes. In addition to the summary below, the report contains detailed tables with data aligned to the Global Performance Targets. These data tables are intended for country programs to be able to use as a resource for reporting of their Core Country Program Indicators.

For **Papua New Guinea**, there were 1118 alumni included in the target population. Responses were received from 240, a **response rate of 21.5%**. Of those who responded, 54% were women and 1% identify as having a disability. A total of 50% of these alumni hold a leadership role in their community and of those alumni employed, 75% indicated that they hold a formal leadership role in their work.

The survey data provide a valuable quantitative insight into alumni use of knowledge and skills, development of networks and contribution to cooperation with Australia. The responses also offer rich examples from alumni of the types of contributions they are making, the way in which they are using their award, and the things that help and hinder them in reaching their potential.

The goal of the Australia Awards is 'to support partner countries to achieve their development goals through education and knowledge transfer and to build enduring relationships with Australia that advance mutual interests'. The results of this survey are shown in this report with reference to the long-term program outcomes of the Australia Awards. the following summary offers findings based on the responses of alumni from Papua New Guinea. Further findings are included in the infographic following this summary.

Program Outcome 1: Alumni use their skills, knowledge and networks to contribute to sustainable development.

Most alumni from **Papua New Guinea** (92%) indicated they have **passed on their skills and knowledge** to their colleagues and 93% indicate that they have improved the organisations they work on since return from their award.

¹ See https://www.dfat.gov.au/sites/default/files/australia-awards-global-monitoring-evaluation-framework.pdf for detailed information about the long-term outcomes.

Furthermore, alumni are using their new knowledge and skills to **improve their communities** (87%), contribute at a **national level** (90%) and make contributions at a regional or **global level** (77%).

Program Outcome 2: Alumni contribute to cooperation between Australia and partner countries.

30% of alumni from **Papua New Guinea** have maintained frequent contact with other scholarship/Australia Awards alumni, while 9% are in frequent contact with Australian students/alumni.

Of those responding to the Global Survey, 14% have frequent contact with the lecturers/academics from their host institution, and 12% with Australian Embassies, High Commissions or Consulates, or with their local Australia Awards office.

69% of alumni from **Papua New Guinea** indicated they have developed a professional partnership with Australians or Australian organisations since returning from award.

Support for returning home

This Global Tracer Survey included a new focus on alumni reintegration and support on returning home. For alumni from **Papua New Guinea**, 28% indicated that they had participated in a reintegration-type program as part of their return from award. Of those who participated in a program, 72% said this program was provided by the local Australia Awards Program, and 9% indicated it was provided by the Australian High Commission or Embassy.

In addition to this Outcomes Summary, this report includes an infographic as well as data tables including the detail of respondents from **Papua New Guinea** to the Global Tracer Survey. As noted earlier, the data tables correspond to the Australia Awards Global Performance Targets, they include benchmark data from the entire survey response population.

For further information about the Australia Awards Global Tracer Facility and the full Global Tracer Survey 2022 Report, please visit the website:

https://www.dfat.gov.au/publications/people-people/australia-awards-global-tracer-facility-year-7-results




Global Tracer Facility

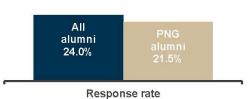


Global Tracer Survey 2022 Papua New Guinea

240 Alumni from Papua New Guinea

Alumni who completed an award between 1996 and 2018







key outcomes



Passed on skills and knowledge to colleagues



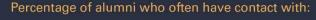
69% of alumni

Developed professional partnerships with Australians



93% of alumni Used new knowledge and skills to improve the organisation I work in







Uni lecturers

and academics 14%

Other Australia

Awards alumni

30%



Australian

alumni

9%







alumni voices

I am currently rolling out a national strategy of the National Malaria Control Program to train volunteers to do testing and provide first line treatment of simple malaria cases at community level.

The [award was the] best ever experience for holistic growth as an individual that positively impacts all areas of your life.

The most import connection I developed is WLI [Women Leading and Influencing1 connection. This network is very powerful as it has connected me with other women in PNG and in the Pacific. We keep in touch on social media and encourage and support one another.

I assist trainers to design and develop curriculum; understand about competency based training and assessment and, basically, aligning training programs to performance standards.

I facilitated the incorporation of a community based organization with a member base of over 500 people, focusing on community development initiatives under a clearly guided strategic framework.

Table 1: Australia Awards Key Performance Target 3 Influencing Development, alumni from Papua New Guinea and All alumni

		PNG Female Count	PNG Female Column N %	PNG Male Count	PNG Male Column N %	PNG Total Count	PNG Total Column N %	Global All Alumni Count	Global All Alumni Column N %
	Strongly agree	74	59.2%	74	71.2%	148	64.6%	3134	63.2%
Target 3.2	Agree	42	33.6%	23	22.1%	65	28.4%	1681	33.9%
As a result of my award I have used my new knowledge and skills to improve the organisation	Neither agree/Disagree	8	6.4%	7	6.7%	15	6.6%	125	2.5%
I work in	Disagree	1	0.8%	0	0.0%	1	0.4%	12	0.2%
	Strongly disagree	0	0.0%	0	0.0%	0	0.0%	10	0.2%
	Strongly agree	58	47.9%	60	58.8%	118	52.9%	2251	46.4%
Target 3.2	Agree	45	37.2%	30	29.4%	75	33.6%	2045	42.2%
As a result of my award I have used my new knowledge and skills to contribute to improving	Neither agree/Disagree	16	13.2%	11	10.8%	27	12.1%	485	10.0%
local communities.	Disagree	2	1.7%	1	1.0%	3	1.3%	56	1.2%
	Strongly disagree	0	0.0%	0	0.0%	0	0.0%	12	0.2%
	Strongly agree	70	58.8%	66	64.7%	136	61.5%	2323	48.1%
Target 3.2	Agree	32	26.9%	31	30.4%	63	28.5%	1905	39.4%
As a result of my award I have used my new knowledge and skills to make contributions to	Neither agree/Disagree	14	11.8%	5	4.9%	19	8.6%	505	10.5%
development at a national level in my country	Disagree	2	1.7%	0	0.0%	2	0.9%	83	1.7%
	Strongly disagree	1	0.8%	0	0.0%	1	0.5%	15	0.3%
	Strongly agree	41	35.7%	45	45.5%	86	40.2%	1585	33.7%
Target 3.2	Agree	39	33.9%	39	39.4%	78	36.4%	1983	42.2%
As a result of my award I have used my new knowledge and skills to make contributions to	Neither agree/Disagree	26	22.6%	13	13.1%	39	18.2%	925	19.7%
development at a regional and/or global level	Disagree	8	7.0%	2	2.0%	10	4.7%	193	4.1%
	Strongly disagree	1	0.9%	0	0.0%	1	0.5%	17	0.4%
Target 3.3	Gave a response	98	79.7%	88	88.9%	186	83.8%	3771	79.8%
Describe an example of a contribution you have made through your current employment using	I have not yet done this	10	8.1%	4	4.0%	14	6.3%	164	3.5%
the knowledge, skills and/or networks developed while on Award	Prefer not to say	15	12.2%	7	7.1%	22	9.9%	791	16.7%
Target 3.3	Gave a response	85	70.2%	73	72.3%	158	71.2%	3009	63.7%
Describe an example of a contribution you have made through volunteering in your community using the knowledge, skills and/or networks	I have not yet done this	21	17.4%	15	14.9%	36	16.2%	683	14.5%
developed while on Award	Prefer not to say	15	12.4%	13	12.9%	28	12.6%	1030	21.8%

Table 2: Australia Awards Key Performance Targets 4 and 5 Alumni networks and bilateral links, alumni from Papua New Guinea and All alumni

		PNG Female Count	PNG Female Column N %	PNG Male Count	PNG Male Column N %	PNG Total Count	PNG Total Column N %	Global All Alumni Count	Global All Alumni Column N %
	Never	12	10.7%	11	12.1%	23	11.3%	275	6.4%
Target 4.1 Since returning from award how	Sometimes	64	57.1%	56	61.5%	120	59.1%	2338	54.3%
often are you in contact with other Australia Awards students	Often	28	25.0%	15	16.5%	43	21.2%	1255	29.2%
,	Always	8	7.1%	9	9.9%	17	8.4%	435	10.1%
Target 4.1	Never	21	19.8%	17	19.3%	38	19.6%	711	16.8%
Since returning from award how	Sometimes	55	51.9%	45	51.1%	100	51.5%	2312	54.7%
often are you in contact with an Australian / Australian Awards	Often	19	17.9%	22	25.0%	41	21.1%	805	19.0%
alumni association in your country	Always	11	10.4%	4	4.5%	15	7.7%	401	9.5%
Target 5.1 Since returning from award how	Never	48	49.0%	41	46.6%	89	47.8%	2051	50.9%
often are you in contact with	Sometimes	32	32.7%	32	36.4%	64	34.4%	1530	38.0%
Individuals in Australian businesses, professional	Often	18	18.4%	11	12.5%	29	15.6%	358	8.9%
associations and/or organisations working in your field	Always	0	0.0%	4	4.5%	4	2.2%	90	2.2%
Target 5.1	Never	47	43.5%	47	52.8%	94	47.7%	1453	34.6%
Since returning from award how often are you in contact with The	Sometimes	46	42.6%	34	38.2%	80	40.6%	2196	52.3%
Australian High Commission/Embassy/Consulate	Often	10	9.3%	8	9.0%	18	9.1%	437	10.4%
OR Australia Awards team in your country	Always	5	4.6%	0	0.0%	5	2.5%	109	2.6%
Target 5.1	Never	31	33.7%	21	25.6%	52	29.9%	1558	39.8%
Since returning from award how	Sometimes	24	26.1%	24	29.3%	48	27.6%	1567	40.1%
often are you in contact with Australians that you work with /alongside as part of your job	Often	20	21.7%	22	26.8%	42	24.1%	548	14.0%
	Always	17	18.5%	15	18.3%	32	18.4%	238	6.1%
Target 5.2	Gave a response	71	74.0%	47	62.7%	118	69.0%	2691	69.9%
What is the important relationship/connection you	I have no relationship or connection	13	13.5%	15	20.0%	28	16.4%	365	9.5%
developed as a result of your award?	Prefer not to say	12	12.5%	13	17.3%	25	14.6%	794	20.6%

Table 3: Australia Awards Key Performance Target 6 Women's Leadership, alumni from Papua New Guinea and All alumni

		PNG Female Count	PNG Female Column N %	PNG Male Count	PNG Male Column N %	PNG Total Count	PNG Total Column N %	Global All Alumni Count	Global All Alumni Column N %
	I have a formal leadership role (e.g. manager, supervisor, executive)	80	76.2%	62	73.8%	142	75.1%	2635	68.7%
Target 6.4	I have an informal leadership role (e.g. mentor)	15	14.3%	14	16.7%	29	15.3%	661	17.2%
Do you hold a Leadership role within your current employment	I do NOT have a leadership role	4	3.8%	6	7.1%	10	5.3%	426	11.1%
	Prefer not to say	6	5.7%	2	2.4%	8	4.2%	113	2.9%
Target 6.4	Yes	49	44.5%	51	56.7%	100	50.0%	1077	26.0%
Do you hold a Leadership role within	No	47	42.7%	29	32.2%	76	38.0%	2800	67.5%
your community	Prefer not to say	14	12.7%	10	11.1%	24	12.0%	271	6.5%

Table 4 Respondent characteristics, alumni from Papua New Guinea and All alumni, GTF Global Tracer Survey, 2022

		PNG Count	PNG Column N%	All Alumni Count	All Alumni Column N%
Gender	Female	130	54.2%	2446	47.9%
Gender	Male	110	45.8%	2665	52.1%
	1980s	0	0.0%	4	0.1%
Decade in which award	1990s	5	2.1%	241	4.8%
was completed	2000s	50	20.8%	1148	22.8%
	2010s	185	77.1%	3636	72.3%
	One month or less	4	1.7%	322	6.3%
	More than 1 month, but less than 6 months	5	2.1%	250	4.9%
Time spent in Australia	Between 6 and 11 months	16	6.7%	223	4.4%
on award	One or two years	157	65.4%	3163	61.8%
	More than two years	54	22.5%	1129	22.1%
	Not Stated	4	1.7%	29	0.6%
	Private	55	29.1%	574	14.9%
	Public/Government	66	34.9%	1747	45.3%
	University/academia (public or private)	42	22.2%	842	21.9%
Sector of alumni current employment	Non-government organisation	17	9.0%	350	9.1%
, ,	Multilateral organisation	8	4.2%	247	6.4%
	Other	1	0.5%	70	1.8%
	Prefer not to say	0	0.0%	23	0.6%
	I have a formal leadership role (e.g. manager, supervisor, executive)	142	75.1%	2639	68.7%
Leadership role within	I have an informal leadership role (e.g. mentor)	29	15.3%	662	17.2%
current employment	I do NOT have a leadership role	10	5.3%	426	11.1%
	Prefer not to say	8	4.2%	113	2.9%
	Yes	100	50.0%	1078	26.0%
Leadership role within their community	No	76	38.0%	2803	67.5%
·	Prefer not to say	24	12.0%	272	6.5%

Table 5: Australia Awards Core Indicators

No	Global Performance Target		Country program core indicators
			Number and percentage of Australia Awards allocated disaggregated by key diversity markers.
1	Country programs attract and select increasing proportions of diverse, eligible applicants, placing them in Awards that align with DFAT priority areas	1.2	Number and percentage of awardees who successfully complete an Australia Award course and obtain the course qualification.
		1.3	Number and percentage of total Australia Awards allocated to priority areas at a country level.
			Number and percentage of people from vulnerable groups who apply for an Award each year vs percentage of people from each group receiving an Award each year.
2	Country programs effectively promote the Australia Awards to vulnerable and minority groups, have demonstrated capacity and processes in place to support GEDSI inclusion, and strive to strengthen systems and practice if standards are not met.	2.2	\$ Investment in and number and representative lists of efforts undertaken by country programs that have or are expected to result in greater inclusion of vulnerable groups in the Australia Awards.
		2.3	Country rating for disability: 'The investment identifies and addresses barriers to inclusion and opportunities for participation for people with disabilities to enable them to benefit equally from the aid investment'.
	Australia Awards is an effective mechanism which contributes to an increasing number of alumni better equipped to influence development outcomes in their home countries across a diversity of sectors.	3.1	Number and percentage of awardees who report satisfaction with their award.
3		3.2	Number and percentage of alumni who report the usefulness of the Award in enabling them to contribute to development.
		3.3	Number and percentage of alumni able to provide valid examples of contributions to country objectives, using the skills, knowledge or networks gained from their award.
4	Country / regional programs build a bigger, stronger network of active alumni by creating meaningful opportunities for quality engagement that	4.1	Number and percentage of active alumni.
	contributes to alumni advancement in their home country.	4.2	Number and percentage of alumni who report that they have participated in valuable alumni activities.
F	Australia Awards and alumni engagement increasingly contribute to enduring relationships and mutual cooperation between Australia and	5.1	Number and percentage of alumni who have drawn on bilateral links, established through the Australia Awards.
5	the partner country.	5.2	Number and percentage of alumni able to provide valid examples of participation in mutual collaborations between their country and Australia, after their completion of the Australia Award.
		6.1	Number and percentage of Australia Awards allocated to development sectors where women's skills and participation are most needed in each country.
6	The Australia Awards contributes to a growing cohort of women leaders who are increasingly able to participate, influence and lead across a diversity of development sectors.	6.2	Country rating for gender equality 'The investment is making progress as expected in effectively implementing strategies to promote gender equality and women's empowerment'.
		6.3	Number and percentage of women who experience career advancement partially attributable to their participation in the Australia Awards.
			Number and percentage of women alumni able to provide examples of enhanced leadership or empowerment partially attributable to their participation in the Australia Awards.

